Module 4 Food behaviour and nutrition Module code: PHFS04N

DRAET DOCUMENT

	Project leader:	A Barlow-Zambodla
	Programme coordinator & Curriculum coordinator	FM Ferreira
~	First authors:	Food and Nutrition team
	Critical reader:	Nutritionist
	Educational consultants:	C Randell E Whitlock
	Language editor:	Not done yet
	Layout artist:	Not done yet

University of South Africa 2010

This draft study guide, **PHFS04N for Food Behaviour and Nutrition**, was reworked to incorporate some lessons learned from the pilot of the Programme for Household Food Security in agreement between the South African Institute Distance Education and the University of South Africa.

This work is licensed under the Creative Commons Attribution – Share Alike License.

This means you are free:

to Share — to copy, distribute and transmit the work to Remix — to adapt the work

Under the following conditions:

Attribution — You must attribute the work in the manner specified by the author or licensor (but not in any way that suggests that they endorse you or your use of the work).

Share Alike — If you alter, transform, or build upon this work, you may distribute the resulting work only under the same or similar license to this one.

This study guide is a draft for a pilot run of the Programme for Housheold Food Secuirty in agreement with SAIDE and UNISA



Acknowledgement



This project for training household food security facilitators was initiated by the South African Institute for Distance Education (Saide) using funding from the WK Kellogg Foundation. The funding was used to help facilitate the design, development and implementation of a programme aimed at further upgrading the skills of rural and peri-urban community development workers and volunteers. Saide partnered with the College of Agriculture and Environmental Sciences of the University of South Africa to develop a 6 module short learning programme worth 72 credits.

This Study Guide for the Module **PHFS04N Food Behaviour and Nutrition** is the fourth of the six modules initially piloted with groups of volunteers linked to non-governmental organizations (NGOs) and community development workers (CDWs) working for the department of local government in the Eastern Cape.

The Eastern Cape NGO Coalition (ECNGOC) is an umbrella non-profit organization for over 400 non-governmental, community and faith based organizations (NGO's, CBO's and FBOs) in the Eastern Cape region. The ECNGOC supported the intervention through advocacy and helping to link organizations with the project thus enabling the recruitment of practicing volunteers and community development workers who needed training in facilitating Household Food Security. During 2009 organizations such as Student Partnership Worldwide (SPW), Transkei Land Services Organization (TRALSO) as well the Directorate for Social Responsibility in the Anglican Diocese of Grahamstown had students on the pilot programme. Other organizations as well as the provincial department of Local Government (in the Eastern Cape) and the Mbashe Local Municipality came on board during 2010.

The project is managed by a Project leader from Saide, Dr Alice Barlow-Zambodla, and has a designated Programme Coordinator, Mrs Fransa M Ferreira from the CAES, Unisa. Six writing teams participated in the initial curriculum development and design process together with other stakeholders. Their names are listed on the front page of each Study Guide.

The Programme in Household Food Security is an approved UNISA Short Learning Programme that serves to promote community engagement with UNISA by linking curriculum and tuition, research and community service with the delivery of higher education. This is in line with the UNISA vision: *The African University in service of humanity*.



Main references used

We acknowledge the use of the following publications in the development of this study guide.

Savage-King, F. and Burgess, A. 1995. *Nutrition in Developing Countries*. 2nd Edition. Oxford University Press: London.

Other sources

Callens, K. Seiffert, B. and Sontheimer, S 1999. "Conducting a PRA Training and Modifying PRA Tools to Your Needs. An Example from a Participatory Household Food Security and Nutrition Project in Ethiopia."

Carter, I. 2001 Building the capacity of local groups: A PILLARS Guide. Tearfund, Teddington, UK

Food and Agriculture Organisation. 2004. *Rural households and resources: A guide for extension workers*. Socio-economic and gender analysis programme. Rome, FAO.

Food and Agriculture Organisation. 2005. *Protecting and promoting good nutrition in crisis and recovery: Resource guide*. Rome, FAO.

Food and Agriculture Organisation. 2011. *Guidelines for measuring household and individual dietary diversity*. Rome, FAO.



Table of Contents



ntroduction to the module	viii
Purpose of the module	x
low Module 4 fits into the programme	ix
Programme map	x
Nodule 4 learning outcomes	xi
Vhat is in the units?	xii
The learning and teaching approaches in this programme	.xiii
in What is in your study pack?	xv
ling your way in the study guide	xv
low to work with the learning materials and assessment tasks	.xv
/lodule 4 map	х

UNIT 1: Challenges for food and nutrition security

Introduction		
Specific and	d learning	outcomes 2
Key concep	ts	
1.1	Prote	ecting household food security, nutrition and livelihoods 4
	1.1.1	The building blocks for household food security, nutrition and
		livelihoods5
	1.1.2	The right to food
	1.1.3	Linking food security and nutrition to livelihoods
1.2	Thre	eats to food security and nutritional health of
	hou	seholds
	1.2.1	Threats to food security impact negatively on dietary intake14
	1.2.2	Threats to adequate maternal and child care feeding practices16
	1.2.3	Threats to adequate health, water, sanitation and shelter
	protec	tion 19
	1.2.4	Interaction between inadequate dietary intake and infection
1.3	The fo	od nutrients needed for adequate food intake20
	1.3.1	Carbohydrates and their importance
	1.3.2	Proteins and their importance
	1.3.3	Fats and their importance 25
	1.3.4	Vitamins and their importance



	1.3.5	Minerals and their importance	28
	1.3.6	Water and its importance	
1.4	Nutri	tional health versus being malnourished	28
	1.4.1	Over-nutrition	29
	1.4.2	Under-nutrition	32
	1.4.3	Micronutrient deficiencies	37
1.5	Healt	hy environment, food safety and hygiene	42
1.5	Healt 1.5.1		
1.5		The importance of a healthy environment	
1.5	1.5.1	The importance of a healthy environment Food and water safety for healthy households	
1.5	1.5.1 1.5.2	The importance of a healthy environment Food and water safety for healthy households Food contamination and food spoilage	
1.5	1.5.1 1.5.2 1.5.3	The importance of a healthy environment Food and water safety for healthy households Food contamination and food spoilage	

UNIT 2: Nutrition of the vulnerable during the lifecycle

Introduction		59
Learning outcomes		60
Key concepts		60
2.1 What is	good nutrition during pregnancy?	6 3
2.1.1	What extra nutrients does a pregnant mother need?	64
2.2What is	good child nutrition?	64
2.2.1	Infant/baby Nutrition	65
2.2.2	Growth Monitoring of children	68
2.2.3	Caring for the sick child	77
2.3 Nutritic	on of school aged children	83
2.3.1	Who is targeted by the NSNP and where does the funding come	
from?		83
2.3.2	What factors contribute to hunger in school children?	85
2.3.3	How does the SA NSNP work?	86
2.3.4	School food gardens	89

2.4 Nutrition for the Elderly	/9	3
-------------------------------	----	---



2.4.1	What and how should the elderly eat?	93
2.4.2	Elderly women and indigenous knowledge	94
2.4.3	Social support systems for elderly people	95
2.5What is	good nutrition for people living with HIV/AIDS?	
2.5.1	The HIV/AIDS and nutrition cycle	96
2.5.2	HIV/AIDS and food and water hygiene	97
2.5.3	Baby feeding and HIV: the dilemma	
2.5.4	What is the role of home-based care givers?	99
Concluding remarks		

UNIT 3: Food Behaviour change for diet diversity	101
Introduction	101
Learning outcomes	
Key concepts	103

3.1 Why do	o we eat what we eat?	104
3.1.1	What factors affect what people eat?	106
3.1.2	Natural and physical environment	109
3.1.3	Socio-cultural factors	115
3.1.4	Individual factors	116
3.2 Eating	a variety of food – Food based dietary guidelines	
3.2.1	Why divide food into food groups?	122
3.2.2	The Food-based Dietary Guidelines for a healthy diet	126
3.3What is	s dietary diversity	
3.3.1	The food groups used for planning and assessing diet diversi	ty129
3.3.2	Dietary diversity and the nutritional quality of the diet	150
3.4 Planni	ng meals using a variety of foods	157
3.4.1	Number of meals	157
3.4.2	Meal Composition	158
	3.4.3 Food	
	Combinations	160
	3.4.4 Food preparation and food practices	163

3.5	How people develop or c	hange food behaviours	s166
-----	-------------------------	-----------------------	------



Concluding remarks	
TAKE ACTION	
4.1 How to approach portfolio activities	169
4.2 The portfolio activities for module 4	171
Portfolio activity 4.1 Understanding the terms and concepts relating to	
malnutrition	174
Portfolio activity 4.2 Developing a Malnutrition Problem Tree	179
Portfolio activity 4.3 Assessing diet diversity and food variety	185
Portfolio activity 4.4 Household food security and nutrition seasonal activity	
calendar	191
Portfolio activity 4.5 Household food security action plan	196



Introduction to the module



Congratulations on choosing to take a leadership role by engaging in community development, as only a few feel called to facilitate the improvement of lives in their community. Credo Mutwa, an internationally acclaimed cultural historian, spiritual leader and author, uses the following Zulu instruction to learner healers. It has particular relevance for community development facilitators.



⁶⁶ Learn from the hornbill, the bird of unconquerable hope – no matter how bad the drought, no matter how desperate the famine, the hornbill always holds its head high, its beak pointed toward a better tomorrow. Never be like a crow whose ugly beak points earthwards in

This inspiring thought encourages you to remain optimistic when carrying out your important work with households in rural and urban communities across the country.

We commend you on your decision to improve your knowledge, skills and attitudes in the important field of Household Food Security. As you work through this module you will gain a much better understanding of the concepts that are relevant to the field of food security. The key words and concepts in each unit are used throughout the programme. The module has been designed to assist you to help support people in your community to find their own solutions and gain access to the range of services provided by government. As a household food security facilitator you are in a unique position: you can communicate to households how government services work and give feedback to government structures on your community's needs and resources.

The central theme in this fourth module is about working together with households to assess their own knowledge and learn about basic nutrition principles and food based guidelines. You will help them assess their own sanitary hygiene, dietary habits and practices (both cultural and behavioural) in order to later determine how they can improve their food and nutritional security. Before you can take action you have to know what challenges



households face in relation to food and nutrition security as well as what their nutritional needs are during different phases of their lifecycle. You will also need to learn about the various care practices required to ensure that household caregivers are able to provide nutritious meals. The most important aspect of your role as facilitator is to assist the households to learn about and gather accurate information about their food security and nutrition situation, help them to analyze the information, and support them in their efforts to take action to achieve sustainable food and nutrition security.

Purpose of the module

This module requires you to learn to facilitate the use of acceptable food and nutrition behavior practices that lead to improved food and nutrition security

In Module 4 you are revising the important concepts from Module 1 such as *food security, food insecurity, nutrition security and livelihood security.* We add *nutrition for the vulnerable, food behaviour, food choices, dietary patterns and diet diversity,* as well as the role played by different stakeholders involved in food security. Together with the households you will gain knowledge on these issues and help the households themselves to gather information about their nutrition related problems, vulnerability, risks and malnutrition. You will together with them analyse the causes of these problems on different levels, from the macro to the micro level.

The most important set of skills you will learn is how to work with households as a facilitator. You will walk alongside them on this journey, listening and learning from them. You will then help them to find their own solutions to problems and to take action. Another important skill you will acquire is how to report on the community situation regarding their situations with regards to hunger, lack of sufficient food, malnutrition, food vulnerability and related issues and request assistance for intervention from the relevant authorities.

How Module 4 fits into the programme

Each module is an important part of the Household Food Security Programme. The modules for the programme are:

Module 1	PHFS01K
Module 2	PHFS02L
Module 3	PHFS03M
Module 4	PHFS04N
Module 5	PHFS05P
Module 6	PHFS06Q

Introduction to household food security Introduction to methods of working with households Sustainable natural resources use Food behaviour and nutrition Optimising household food production Food resources management

The modules are linked and what you learn in one module will also help you in another.

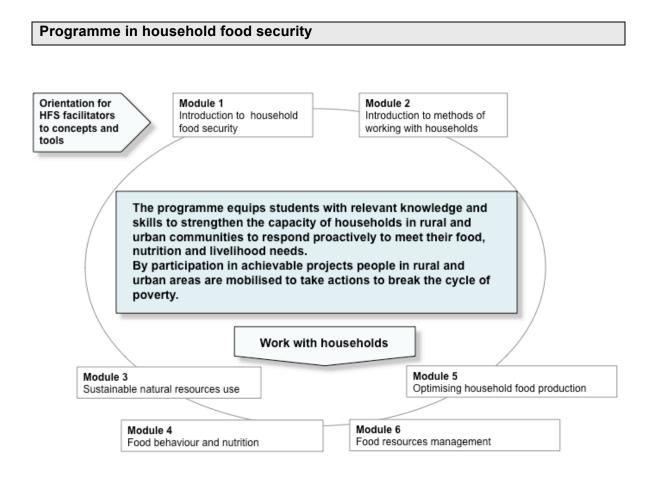


Programme map

The diagram below is a *programme map* that provides you with an overall picture of the programme. It shows you the main purpose of the programme and the focus of each of the six modules.

The first two modules are part of your orientation to the field of food security and the methods you will use when working with households.

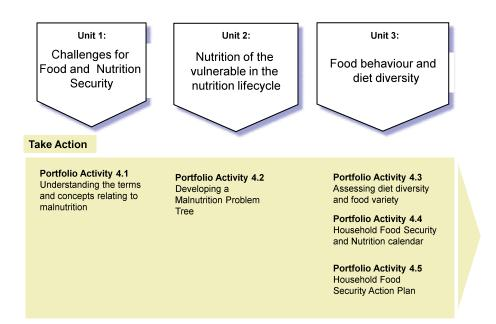
Modules 3 - 6 require you to work with the households in each of four key areas of household food security.





Module 4 map

The module map below gives you an overall picture of Module 4.



Module 4 learning outcomes

The table below shows the topics of the three units in Module 4 and gives you a good idea of what you are expected to know and do. The assessment in this module is closely linked to the outcomes. It includes two assignments, workbook activities and portfolio activities. You will find detailed information about the assessment activities in the General Tutorial Letter.

Unit		Learning Outcomes	Assessment
1.	Challenges for food and nutrition security	Determine household nutrition knowledge, food habits, cultural and behavioural practices.	Assignment 1 (10%)
2.	Nutrition of the vulnerable in the nutrition lifecycle	Together with the household, assess member household practices, nutritional care, health and sanitation practices, environment and hygiene. Encourage the use of local health and social services provided within a team	Assignment 2 (20%)



3.	Food behaviour and diet diversity	Apply food-based dietary guidelines based on basic nutrition principles to assist households to improve diet quality and prevent nutrition deficiency. Optimize the use of available food for meal planning and preparation and the	
			Portfolio activities (60%)
			Workbook (10%) Selected activities from all units

What is in the units?

All three units are linked and provide a good introduction to the field of food and nutrition security. The emphasis is on helping you to understand food security concepts and see them within an overall food security framework. When you have completed Module 4 you should be able to link vulnerability of households to food security on a micro level, and on a macro level and identify stakeholders for support and services to households.

Unit 1 – Challenges for food and nutrition security

Unit 1 starts off with an explanation of what is meant by food security and food insecurity. You are introduced to the concepts of vulnerability, risks and shocks in the context of food security, namely food access, food availability, food utilization and food stability. These dimensions are an important part of the food security model working with vulnerable and poor households in adverse conditions. This model provides a comprehensive picture of food security and shows how different threats challenge household food and nutrition security on different levels.

Unit 2 – Nutrition of the vulnerable in the nutrition lifecycle

Unit 2 examines how food security is linked to nutrition of people in different stages of the life cycle and the income resources needed for living. Concepts such as malnutrition, hunger, vulnerability and poverty are explained in regard to child nutrition, school nutrition, the elderly and people living with HIV AIDS.

Unit 3 – Food behavior and diet diversity

Unit 3 looks at food choices, the diet and changing the dietary patterns that constitute the food behavior of people and the factors having an influence on this food behavior.

The development of the South African Food Based Dietary Guidelines and their use for buying, growing and planning healthy foods for meals are discussed as it highlights "eating a variety of Food". The measurement of dietary diversity scoring and its use are explained. The diverse food groups are linked to assessing for an adequate nutritional diet. The accessibility of the foods is referred to in the context of rediscovering African Foods and keeping a household garden. Different activities that can be used to help change food behaviour are given as tasks to help in communicating nutritional health messages.

Portfolio activities

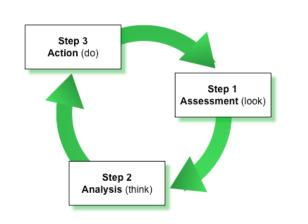
The section at the back of Module 4 called *Take Action* gives you detailed information about the portfolio activities for this module. Start your Module 4 learning journey by identifying the portfolio activities as this helps you to plan them as linked and not separate activities.

The learning and teaching approaches in this programme

There are three main learning approaches and methods used in this programme these are: the "Triple A" Approach, individual and group learning from learning resources and facilitated group learning.

The "Triple A" Approach

What we do flows from the plans we make. These plans are based on information we have at the time and how we understand that information. As we start implementing our plans we learn more and can improve our plans and actions. In all the modules in this programme we use a reflective approach known as the "Triple A" Approach, that is illustrated below.



The 'Triple A' Cycle

Figure 1.2 The "Triple A" Approach (Adapted from FAO, 2005)

The "Triple A" is a well-known community development method in which ongoing planning



and re-planning happens. We gather information (assess), think about it and use it to come up with plans (analyze). We then implement those plans (act), as we continue gathering new information. The "Triple A" Approach engages you in an ongoing cyclical process of assessing, analyzing and acting based on the new information which you have learnt.

How is the "Triple A" Approach implemented in this module?

- Unit 1 provides information on the key concepts of the vulnerability, risks and food insecurity threats to poor households using the food security systems model (*assess*).
- Unit 2 provides insights into the importance of household food security and nutritional care and how they link to different life cycle stages of the household. (*analyze*)
- Unit 3 focuses food choices and food behaviour for meal planning using the Food Based Dietary Guidelines. It also looks at how to measure diet diversity for planning diverse diets and also measuring diet diversity in interventions to change food behavior. (*act*)

In the portfolio activities that are linked to the three units you apply knowledge and skills that enable you to work with households to improve their food security situation.

Learning from learning resources

For most students learning from resources such as study guides may be a new experience. The study guides have been designed specifically to guide you in your learning journey. You can call your study guides your 'portable teachers' as you can take them with you wherever you go and learn from them when it suits you. Get used to engaging with the study guides daily. If you experience difficulties understanding something then, ask questions at the next group session. Form a study group with interested other students in the programme that live close to you. Research has shown that small study groups can be particularly helpful in the learning process and the support of others can keep you motivated to achieve success.

Learning in facilitated group sessions

Trained facilitators have been appointed to run regular structured group sessions. The main purpose of the group sessions is to give you an opportunity to explore food security issues in some depth, to clarify issues that you are unsure of, to reflect on your actions with the households and the contextual challenges, and to give you opportunities to practice practical skills. Come to the group sessions well prepared. Ask questions, raise issues, and contribute to the discussions.

What is in your study pack?

Check your study pack for this module. It should contain the following:



This study guide	\checkmark
A module workbook	
Portfolio worksheets	
A tutorial letter 101(TUT 101) with your assignments and information about when you should submit them	

During the year you will receive additional tutorial letters that give you general feedback on the assignments submitted.

Finding your way in the study guide

Please note that extracts from articles and important food security reports are shown in shaded blocks

How to work with the materials and assessment tasks

Here is a suggestion for working through the programme:

- 1. Work through each unit in sequence. For each unit do the following:
 - a. Start by making sure you fully understand the different concepts associated with the unit.
 - b. Complete the activities for the unit in both your study guide and workbook.
 - *c.* Complete the portfolio task linked to each unit. For example when you complete unit 1 of this module you should then complete *Portfolio task 1.1: Understanding the terms and concepts of malnutrition.*
- 2. Complete the assignments. You will find it easy to do them after having had some practical experience doing the portfolio tasks and engaging with the content in your study guide.

